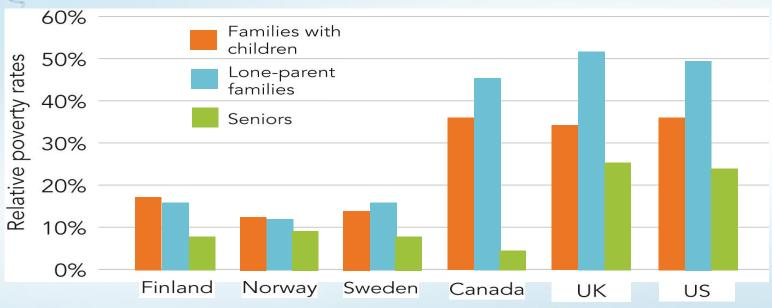


# Smart Public Policy Includes Early Childhood Education



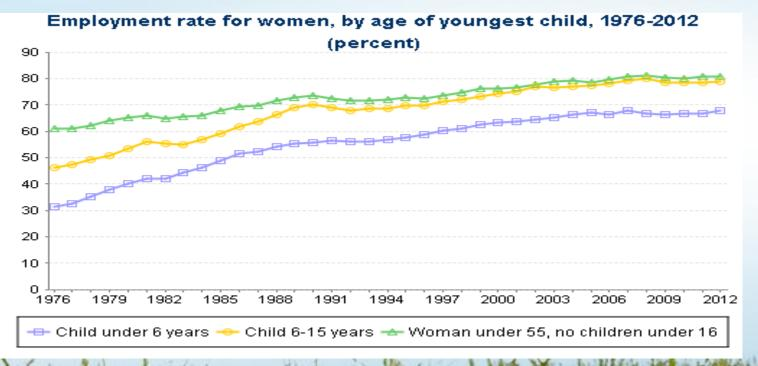


#### Relative poverty rates for at risk groups

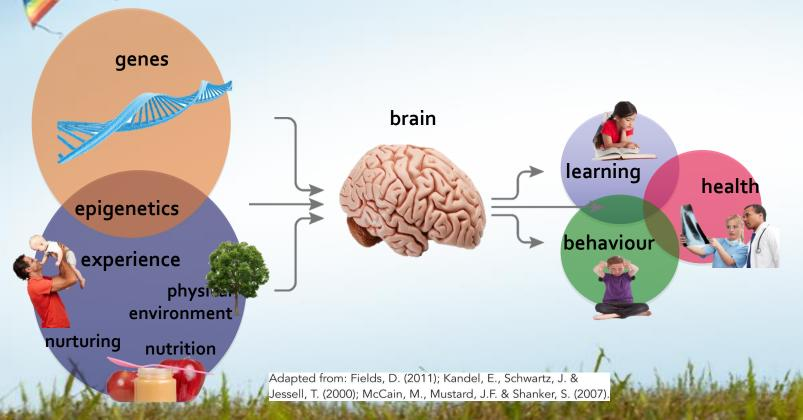


Source: Commission on Social Determinants of Health. (2008). p. 85.

# Mothers' labour is essential



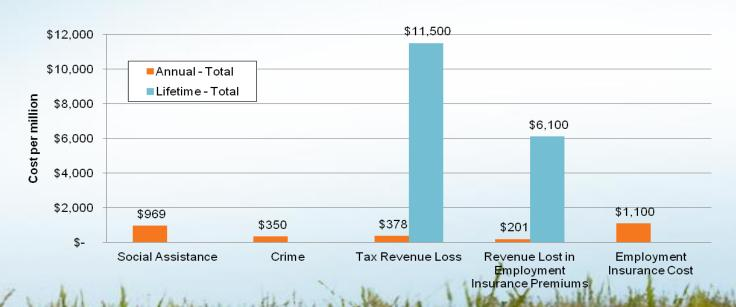
#### Experienced based brain development





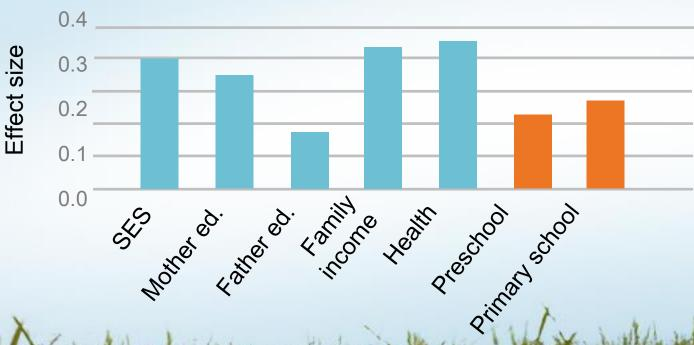
## Cost of early school leavers

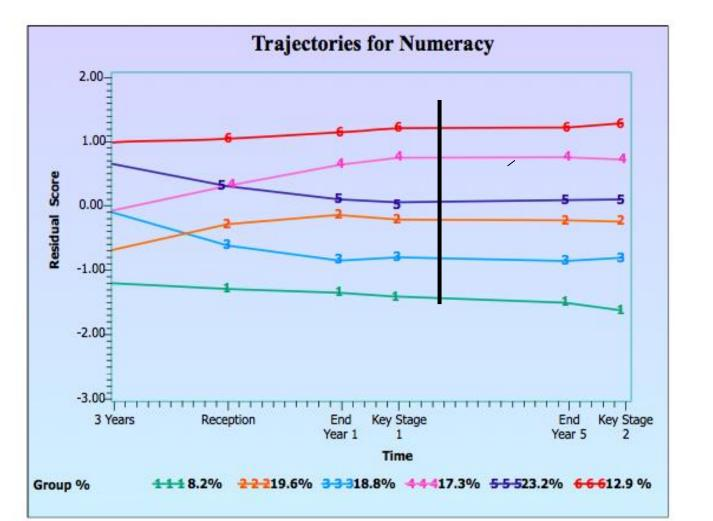
Public cost of high school non-completion in Canada by cohort (2008 dollars)



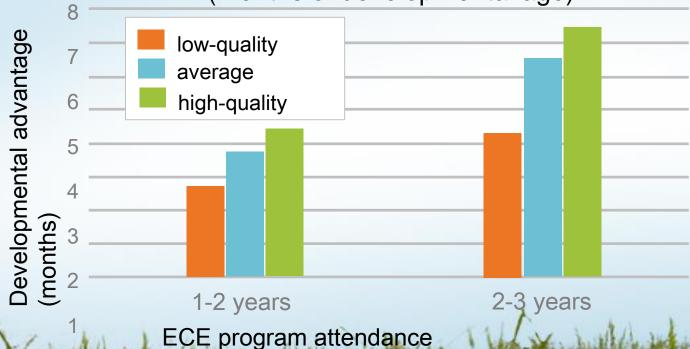


#### Factors affecting achievement – Age 11







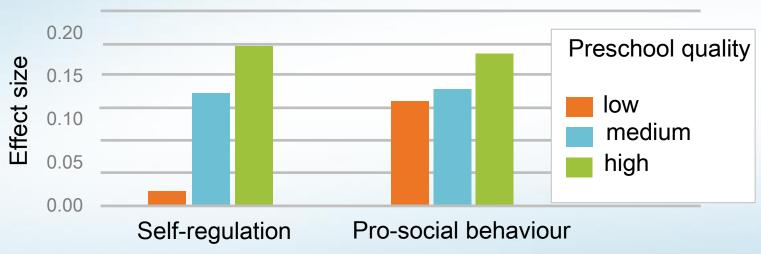


Source: Melhuish, E. in Roseveare, D. (2011).



#### Quality linked to better outcomes

Preschool quality and self-regulation and pro-social behaviour (age 11)

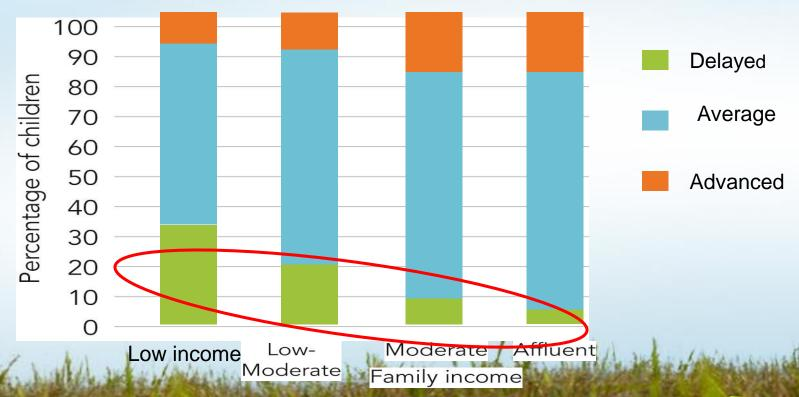


#### What makes a quality ECE environment?

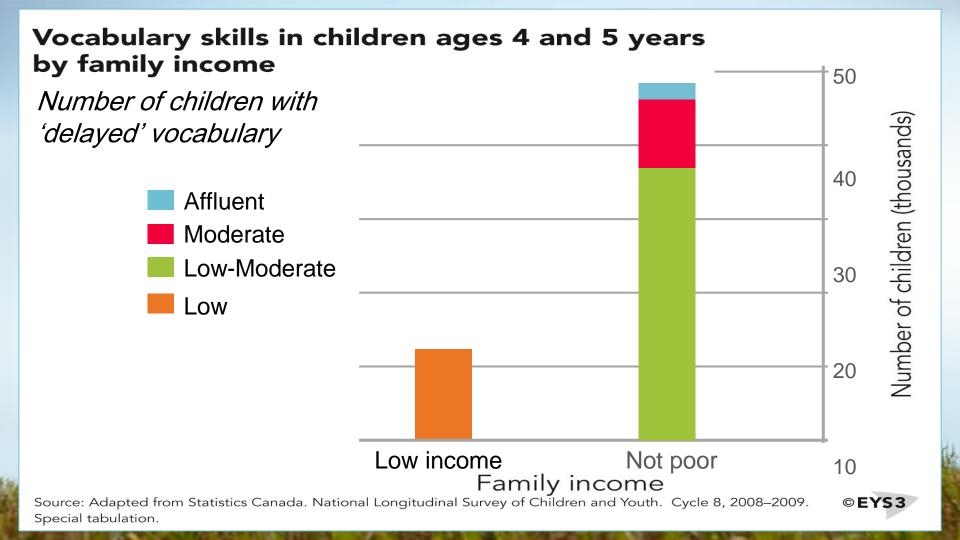
Five areas are particularly important:

- Quality of the adult-child verbal interaction
- Knowledge and understanding of curriculum
- Knowledge of how young children learn
- Adults skilled in helping children resolve conflicts
- Helping parents to support children's learning at home

#### Vocabulary skills in children ages 4 and 5 years by family income



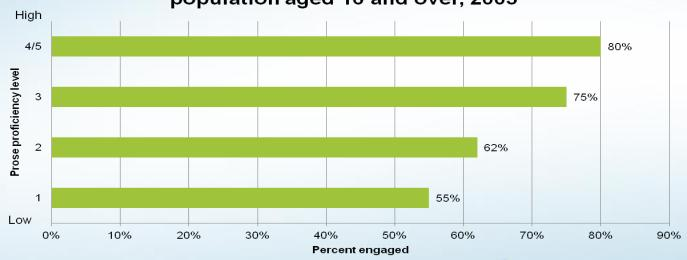
Source: Adapted from Statistics Canada. National Longitudinal Survey of Children and Youth. Cycle 8, 2008–2009. Special tabulation.





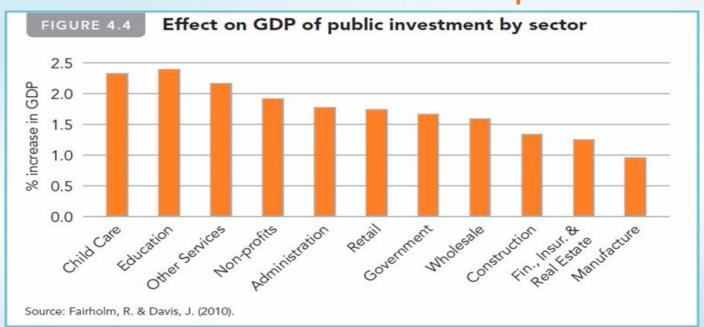
#### Literacy and civic engagement

#### Civic engagement by literacy levels, Canada, population aged 16 and over, 2003



Source: Barr-Telfard, L., Nault, F., & Pignal, J. (2005)

#### ECE is economic development



# What has low cost early education and care done for Quebec?

- 70,000 more mothers are working
- They pay \$1.5-billion annually in taxes
- And draw \$340-million less in social transfers
- Boosting the GDP by \$5-billion

Source: Fortin, P., Godbout, L., & St-Cerny. (2012).

#### Quebec mothers have:

- Moved Quebec from the bottom to the top in female labour force participation in Canada
- Halved child poverty rates
- Halved social assistance rates for lone parents
- Boosted fertility
- Reduced vulnerability in children entering grade one

Source: Fortin, P., Godbout, L., & St-Cerny. (2012).

# Done right early education and care pays for itself

For every dollar Quebec spends on ECE, it collects \$1.05 in increased taxes and reduced family payments, while the federal government gets \$0.44

Source: Fortin, P., Godbout, L., & St-Cerny. (2012).

# Service chaos

Health Promotion

Community & Social Services

Municipal Affairs

Children & Youth

**Education** 

Public health

Parks & recreation

Cities/Town s

**Community** services

**School Boards** 

Children's mental health

Child Care

Pre-K

Family Resource

Kindergarten



# The ECE challenge

- Internationally, many jurisdictions have consolidated their child care, family support and education departments at the state and local level
- Research indicates integrated delivery of early childhood and family support programs from a stable platform serves more families, more cost-effectively and in ways that they want to be served



#### New approaches across Canada

- Full-day kindergarten in BC, QC, ON, PE, NS, NB, NT. Scheduled for NL in 2016.
- School delivered preK programs in NS, QC, MB, SK, AB, YK, NT in selected school districts. Universal JK all 4-year olds in ON and NWT. Under consideration in Quebec
- Ministries of education in ON & BC support school-based programs for parents and preschoolers.

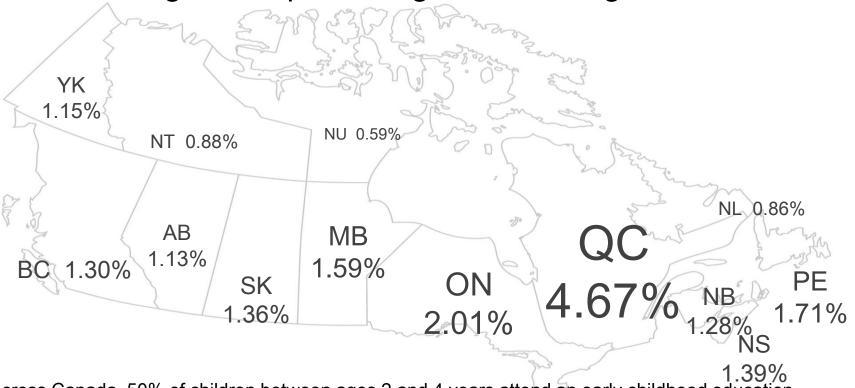


#### New approaches across Canada

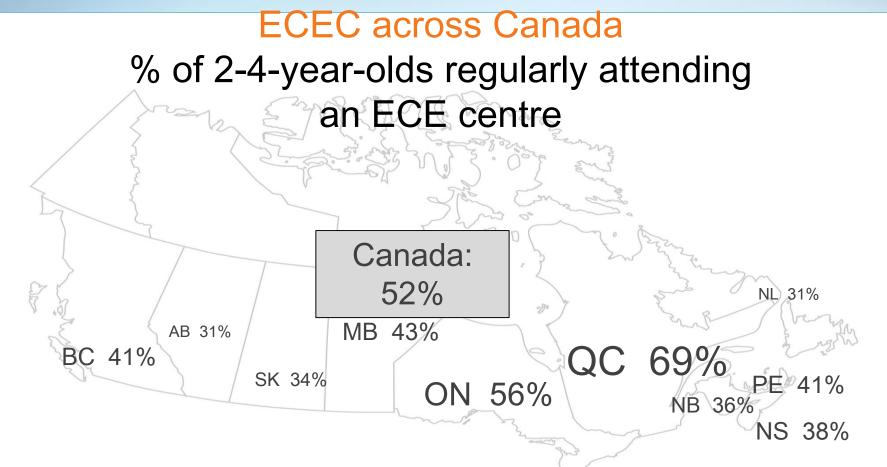
- Almost all provinces have developed curriculum frameworks for early childhood programs based on guided play.
- Creating a learning continuum through to grade 3
- Raised the qualifications, compensation and professional recognition of early childhood educators
- Introduced population based assessment Early Development Instrument
- Maintaining public reporting on investments and outcomes

#### **ECEC** across Canada

ECE budget as a percentage of P/T budgets 2011-12



Across Canada, 50% of children between ages 2 and 4 years attend an early childhood education programs - up from 35% just 10 ago (McCain, Mustard & McCuaig, 2011)



Across Canada, 50% of children between ages 2 and 4 years attend an early childhood education programs - up from 35% just 10 ago (McCain, Mustard & McCuaig, 2011)

# More attention to monitoring



**CATEGORY 1**: Provincial/territorial coverage (at least once by 2011)

**CATEGORY 2**: Ongoing commitment to implementing the EDI provincially/territorially

Source: Provincial/territorial profiles www.earlyyearsstudy.ca

#### Early Childhood Education Report BC Governance AB **Funding** SK Access MB Learning ON Environment Accountability QC NB NS PΕ NL

8

9

10

12

13

5

14

15



## Why the school as the platform?

- Public education enjoys public confidence.
- Builds strong relationships between children, families and the community
- Transforms schools into community learning centres







An Accord by the **Association of Canadian Deans of Education** 





**Integrate Programs and Services** 

Establish 4 Early Years Centres

Develop a Comprehensive 18-month and 36-month **Visit** 



#### Early Years Centres in Nova Scotia

- Jubilee Elementary School in Sydney Mines, Cape Breton-Victoria Regional School Board;
- East Antigonish Education Centre in Monastery, Strait Regional School Board;
- Yarmouth Central in Yarmouth, Tri-County Regional School Board.
- Rockingstone Heights School, Halifax Regional School Board



## Early Years Study 3 www.earlyyearsstudy.ca



Early Education Report & Policy Monitor www.oise.utoronto.ca/atkinson